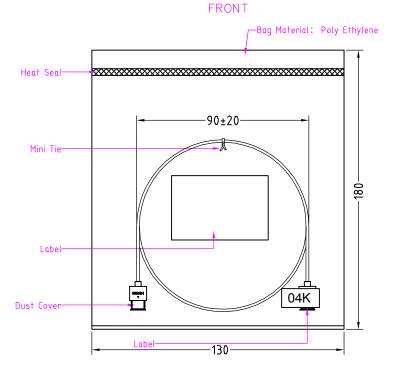

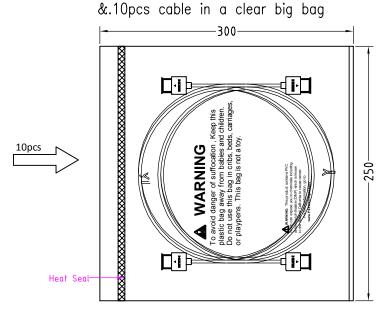
## NOTE: CARTON MATERIAL MUST BE A=A

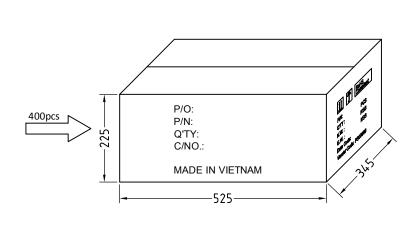
REVISION INFORMATION						
Rev.	Rev. Date	Modified By	Brief Description			
1.0	2022-3-15	Нуро	Release to product			



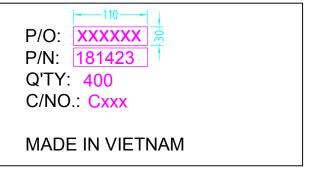


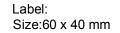
BACK




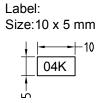


## MAIN MARK







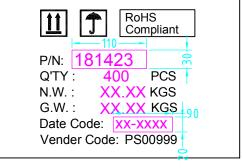


## Packing Instruction:

1.First of all, protect the connector with dust covers, coil the cable (see attached). Secure the cable with cable tie, and then pack each cable with an individual PE bag,10pcs cable in a clear big bag,The label is attached to the PE bag.

- 2. Seal the PE bag with heat sealing machine.
- 3. Use a waterproof bag to pack the products before going into master carton. Make sure each individual cable is staggered and positioned tidily. A paperboard is needed in both the bottom and the top of the products.
- 4.See shipping mark on the left.

## SIDE MARK



Carton Size: 20.67"(L)\*13.58"(W)\*8.86"(H)

Carton Quantity: 400 pcs Carton Weight: 21.04 LBS

TO BESTLINK NETWARE						
DRAWN BY	DATE: DESCRIPTION: 2022/03/15 HDMI A/M TO HDMI A/M Thi		Thin Cable			
	2022/00/10	TIDIVITA/IVI TO TIDIVITA/IVI TIIIII Cable				
CHECKED BY	SHEET 2of 2	ITEM NO. 181423				
APPROVED BY	SCALE None	REV. 1.0	UNIT:mm	$\bigcirc$		